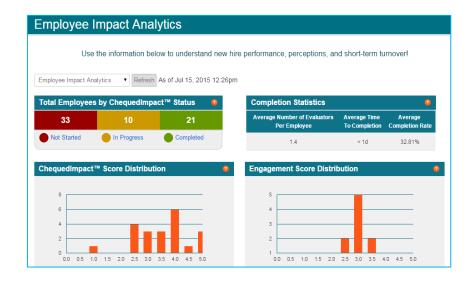
Impact Post-Hire Surveys Mark Hired Training



Impact ... What is it?

- Early stage post-hire survey
- Insight into Talent Acquisition processes
- A systematic way to collect feedback
 - View of emerging trends

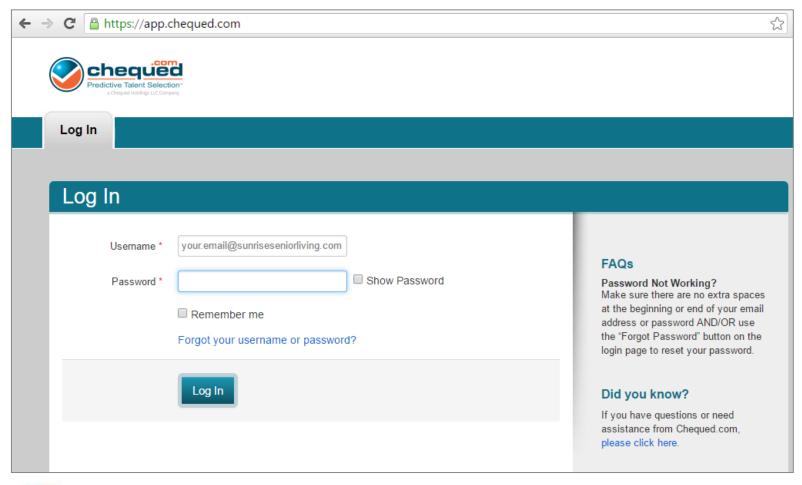




Collect New Hire Information: HOW TO

STEP 1: Log In To Your Account

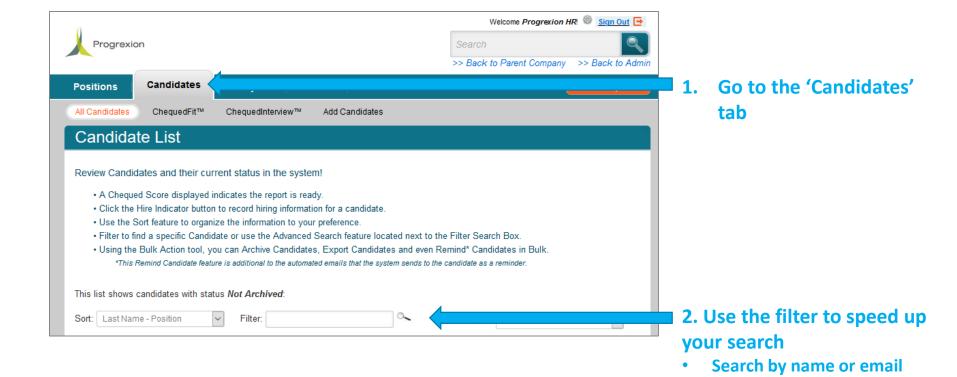
https://app.chequed.com/





Collect New Hire Information

STEP 2: Locate The Candidate Being Hired





Collect New Hire Information

STEP 3: Click the Hire Indicator Button

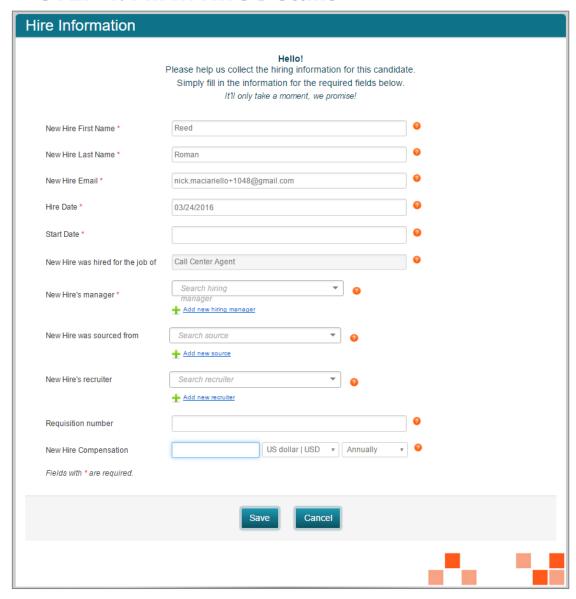
Candidate	Position	Entered	Completed	Product	Status / Score	Hire Indicator	Bulk
Cordia Jensen	Call Center Agent - Omaha, NE	07/29/2015	07/29/2015	ChequedFit™	99999		
Reed Roman	Call Center Agent - Omaha, NE	07/29/2015	07/29/2015	ChequedFit™	99999		
Debbra Haynes	Call Center Agent - Omaha, NE	07/29/2015	07/29/2015	ChequedFit™	99999		
Corinne Cherry	Call Center Agent - Omaha, NE	07/29/2015	07/29/2015	ChequedFit™	99999	(3)	

Click the Hire Indicator for the appropriate candidate record



Collect New Hire Information

STEP 4: Fill In Hire Details



- New Hire First Name*
- New Hire Last Name*
- New Hire Email*
 - Update this to their company email address
- Hire Date*
- Start Date*
- New Hire's Manager*
 - First Name
 - Last Name
 - Email Address
- Source
- Recruiter
 - First Name
 - Last Name
- Requisition Number
- Compensation Details

*Required Fields

That's it! The system takes it from there



